

3 RING CIRCUS

In this game, each player is the director of a small 3 Ring Circus traveling across the U.S. at the end of the XIX Century.

They will hire artists and perform shows in various towns and cities, trying to gain fame. Shows in small towns are easy to perform and get you the initial resources to improve your cast; medium cities are more demanding, but grant access to better artists; big cities are even pickier and want to see very specific acts, but performing there gives you the most fame!

While your small circus is trying to survive, the much bigger Barnum Circus is traveling around, and when it reaches one of the main cities, it triggers a scoring for that region: circuses that do the best performances there will gain even more fame.



ACATEMAN DIGGES (1 per player color)



42 Money centls



48 Chrous tokons (12 per player color)



45 Ticket centils



ASTOTE (DKETTS (1 per player color)



12 Ind Came Scoring cards



4Pedeskiltokens (1 per player color)



GCilycends



BCity tokens



1Bamum(ille



1Barnum Caravan

🧄 COMPONENTS FOR THE SPECTACULAR AUTOMATON SHOW 🧄



(with the four basic types of Artist)





1Difficulty Levelindictor



1Soloboard For use with the Solo Variant—see page 19. (on the back of the Circus boards)



S2 Cards (two decks: 17 Fortune Teller cards and 15 Toy Monkey cards)



💢 TWO-PLAYER GAME 💢

In a two-player game, 6 neutral Circus tokens (from a third color) are placed on the board, 2 in each of the 3 regions in play. For each region, 1 Circus token is placed on the rightmost slot of the big city card, and the other on a small town as follows:

BOSTON: Natick NEW YORK: Syracuse WASHINGTON D.G.: Connellsville INDIANAPOLIS: Sandusky

These Circus tokens will be taken into account for the area majority scoring in those regions (see "Moving the Barnum Circus" on page 16.)



GAMEPLAY

On your **first turn**, you will put your Caravan on any of the main cities that does not have one already, and then you **must** Engage your first Artist.

NOTE: At the end of the first round, each player will have exactly 1 Artist in their show and each main city in play will have exactly 1 Caravan, including the Barnum Caravan.

On your turn, you can take 1 of 2 possible actions: **Engage an Artist** or **Perform a Show** (see page 12).

ENGACE AN ARTIST



This action consists of playing 1 card from your hand, placing it into an available slot of your Circus board. Each Circus board has 15 slots for Artists and 3 slots, on the left-hand side, for End Game Scoring cards. The Artist slots are arranged in 3 rows of 5 cards each—the **3 Rings** of your circus!

CARD TYPES

During the game, you will handle 3 types of cards:



End Game Scoring cards provide end-game scoring opportunities, as long as they have been placed on your Circus board before the end of the game. You play them when completing the first 3 columns of your Circus board (see page 26).



Money cards are basic cards that are easily acquired by performing a show in a small town. These include simple performances to add to your show. All Money cards can also be used to pay the cost of Artists (from Money or Ticket cards) so you can place them on your Circus board.



Some Money cards offer Instant effects: one-time abilities to play when performing a show (see them detailed on page 25).

Ticket cards can be acquired when performing in medium cities and represent performers that provide Fame Points for end of game scoring. Also, they are required in order to perform in the main cities.

If you run out of cards in any of the Money or Ticket decks, shuffle the discard pile and create a new one.



🚖 ICONS 🚖

When you place cards on your Circus board, some symbols will become available or hidden, affecting the performances by your circus.

There are 3 main icons to pay attention to:

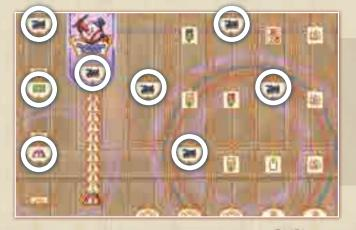


Pedestals are required in order to perform in a medium city.

Money lets you draw more Money cards at the end of each performance.



Movement determines how fast you can move around the map.



At the beginning of the game, your circus starts with 1 Pedestal, 1 Money, and 6 visible in Movement icons.

As you place cards, some of those symbols will be covered, while new ones will be provided by the cards you play.

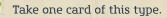
OTHER ICONS WILL COME UP IN THE GAME:



Immediate Fame points. When you gain these, update the scoring track immediately.

End of game Fame points. These are scored at the end of the game.

Play this card on your Circus board.



Visible on your Circus board.

Both **Money** and **Ticket** cards have artists that you can hire for your circus show. Each Artist shows the following information:

The number in the top left corner is the **value** of the card **1**. For Money cards, this value is the cost to engage the Artist on the card, but it also can be used to pay for engaging another Artist (by discarding the Money card). Artists are laid out in each row of cards on your Circus board in **strictly increasing** order from left to right, so that Artists with lower value will perform before their more valuable colleagues.

There are 16 **Artist types**, in 4 **categories** (basic artists, animals, acrobats, and special performers). Each category has a different shape and color, and each type has a different value:

The basic artists category cards are all in the **Money cards deck** and have values between 1 and 4. They have the following type of Artists: **clowns**, **pets**, **magicians** and **horse riders**, indicated by an icon in the top-right corner 2.

Animals, acrobats, and special performers are in the Ticket deck and have values between 5 and 16. The type is indicated along with their value 3.

same row.

END OF GAME FAME POINTS


This tightrope walker provides

2 extra Fame Points at the end

performing before him 6 in the

of the game for each animal

Finally, at the bottom of all cards, there is an *effect* for each of them. On Money cards, this *effect* will increase the value of your show (i.e., the number of Pedestals) depending on the category of Artists performing *after* that artist in the same row. On Ticket cards, the *effect* could be an extra icon for your circus (Money, Pedestal, or Movement Icon) or end-game Fame Points.



This magician provides one Pedestal A and an extra Pedestal for each acrobat performing after him in the same row B. Update your Pedestal on the track of your Circus board accordingly during the game.

PLACING A CARD

When you Engage an Artist, you must assign it to 1 of your 3 rings (rows of cards). The card will then take its place in that row according to its value, so that all the cards in the same row are always in order of **strictly increasing value**, from left to right.

Thus, the first card you play in a row will always take the left-most slot in that row. When you play another card to a row, it will push any higher-value cards in that row 1 slot to the right in order to make room for it.

When you play a card, you must also **pay its cost** by discarding other Money cards from your hand whose total value adds up to **at least** the cost you have to pay (there is no "change").

If you play a card into a row that already has other cards, its cost is the *difference* between the value of the card you are playing and the value of the *highest-value* card in that row (minimum 0).

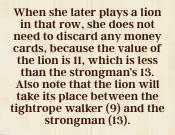
IMPORTANT: Since cards in the same row must have strictly increasing values, you can't have 2 cards with the same value in the same row. They can still be played in different rows.



Robin plays a tightrope walker with value 9 as the first card in a row. She has to discard Money cards with a total value of at least 9. She discards a 4 and two 3s.



She then plays a strongman with a value of 13 in that same row. She only needs to pay the difference between the 13 and 9, so she discards 1 card with a value of 4.



PEDESTALS



Placing cards in a row might increase the number of Pedestal symbols in your circus, either because the Pedestal is on the card itself or because the card you placed triggers an effect on a card that precedes it in the same row.

When you play a card, you should move your Pedestal marker to the corresponding space of the Pedestal Track on your Circus board (the number of Pedestal icons in your circus will affect some of the shows you perform).



The circus in this example has 7 Pedestals: The first card in the first row provides 3 Pedestals, 1 on the card itself and 2 for the 2 special performers following it. The second card provides 1 from the card itself and 1 from the animal act following it. The 6th Pedestal is printed on the board and still uncovered, and the 7th Pedestal is provided by the contortionist act in the third row.

PLACEMENT BONUSES



Some slots on your Circus board trigger a bonus when they are covered for the *first time* during the game, either by placing a card directly on top of them or by inserting a card in a preceding slot that pushes another card onto the bonus slot:



When you cover 1 of these icons, immediately draw 1 card from the corresponding deck and add it to your hand.

When you cover this icon, you may immediately play another card into your Circus board (paying for its cost if necessary).



When you cover this icon, you may immediately swap 2 cards from different rows. Those cards then take their places in their new rows according to their value (so that all cards in each row are still in strictly increasing order).



When you cover a popcorn icon, you immediately gain the number of Fame Points shown on it (between 2 and 5).

Moreover, whenever you complete a column (i.e., you have a card in every row in the same column), you get the bonus underneath it:



When you complete any of the first 3 columns, you must immediately place 1 of your End Game Scoring cards in 1 of the 3 slots on the left-hand side of your board. These cards will award some Fame points at the end of the game (see the Appendix on page 26 for a list of these cards).



When you complete one of the other columns, you immediately gain 5 Fame Points.

PERFORMING A SHOW

Instead of placing a card on your Circus board by Engaging an Artist, you can Perform a Show on your turn. In order to do so, follow these steps:



In order to Perform, you must first **move** to a different city or town. When moving, you must follow the tracks on the map in either direction. The maximum number of steps you can move is equal to the number of Movement Icons visible on your Circus board (i.e., how many Movement Icons are not covered by cards plus any extra Movement Icons that are printed on cards you have placed).

When moving, you **must** skip any town that already has a Circus token on it, and you **may** skip any city that already has a Caravan on it. Skipping a town or city does **not** count as a movement step.

2) PERFORM IN A CITY



There are 3 types of places where you can Perform a Show: small towns, medium cities, and main cities. **Each player may perform only once in each place**.



When Performing a Show, you may play 1 Money card with this icon $\frac{1}{2}$. These cards are single use, and provide a one-time ability to your performance (see Appendix on page 25). They are then placed in the Money card discard pile.





Each small town can only host **1 show** per game. The player who performs that show will then place 1 of their Circurs tokens on the town to show that the town can't host any more shows during the game.

These performances don't have any special requirements, and any show performed there will provide at least 1 Money card (from the locals) plus 1 additional Money card for **each** neighboring **small town** that has not hosted a show yet (because people from those towns also came to watch the show). Take these cards from the top of the Money card deck.

If your Circus board has any visible Money icons, you will get that many extra Money cards as well.



Roxanne moves 2 steps from Chicago to perform a show in Sturgis. She gains 3 Money cards because both neighboring towns haven't seen a performance yet. In the previous turn, Bob had a performance in Toledo and also gained 3 Money cards thanks to the 2 neighboring towns. It will not be possible to perform in either of these towns for the rest of the game.







When performing in a medium city, you want to have as many Pedestal icons in your circus as possible. All basic Artists provide at least 1 Pedestal, and some Instant effects (see page 25) provide 1 or more.

Each medium city also has 1 preferred performer type, determined by the City tile randomly assigned to it during setup. This will provide a bonus of 2 temporary Pedestal icons when performing in that city.



When Performing a Show in a medium city, you must place 1 of your Circurs tokens on an available slot in that city which shows a number of Pedestals that is **equal to or lower than** the number provided by your performance (the current value shown in your Circus board plus the temporary Pedestals provided by the preferred performer type of that city and any Instant effect cards). If you don't have enough Pedestals to match any of the slots available in that city, you cannot Perform a Show there.

Then you gain the bonus next to that slot. For higher-value shows, you must choose between getting Ticket cards or Fame Points.

Bob moves 1 step to Pittsburgh. His performance has 6 Pedestals, so it's not enough to claim the 4th slot and the 3rd slot is already taken, so he has to take the 2nd slot and gain either 2 Ticket cards or 1 Fame Point. If he had just 1 more Pedestal, he could take the 4th slot and choose between 3 Ticket cards and 5 Fame Points.



If you choose to take Ticket cards, you can pick that number of cards from the display or from the deck. New Ticket cards are added to the display only at the **end** of your turn, but you can draw from the top of the deck if you don't like the cards on display.

Moreover, you can draw additional Money cards for each Money icon in your circus, regardless of whether you took Ticket cards or Fame Points for your performance.

NOTE: Each player can visit each medium city only once, but multiple players can stop there at the same time.



Each of the main cities has been assigned a card which determines what types of Artists that city wants to see (animals, acrobats 🥅 or special performers 📕). Each card has one specific **required Artist** in the middle, with two other types of supporting Artists to the sides. In order to perform a show in a main citu. **uou must have** in your show at least the required Artist type for that citu, as

indicated in the middle of that City card.

MAIN CITIES 🚸

You gain a base score of **6 Fame Points** just for having the required Artist in your show.

If the required Artist in your show is **preceded** by an Artist of the Category shown to the left of the required Artist on the City card, you gain **4 additional Fame Points** for your performance.

If the required Artist in your show is **followed** by an Artist of the type shown to the right of the required Artist on the card, you gain **5 additional Fame Points** for your performance.

× IOI

Each City card has 4 slots. You must place your Circus marker in one of these slots when you Perform a Show there. When performing in a main citu, you must use the left-most available slot on the card. If you are the first player to perform in that city, you gain 3 more Fame Points and if you are the second player to perform there you gain 1 more Fame Point, as shown on the City card.

Like in all other places, if you have any visible Money icons on your Circus board, you will get that many additional Money cards.



3 MOVING THE BARNUM CIRCUS



Immediately **after each performance**, the Barnum caravan will move one step, counterclockwise, following the outer route on the board and skipping any small towns that have a Circus token on them.

When the Barnum Caravan enters one of the **main cities**, it stops there and the player with the Barnum tile flips it over showing the Popcon side. If this happens during another player's turn, the game proceeds normally but the Barnum Caravan does not move again (and it will not move again until the tile is flipped to the Barnum side again).



At the end of the turn of the player holding the Barnum tile (the current turn if they caused the Barnum Caravan to enter a main city, or the next one if this happened during another player's turn) [1], there will be a scoring [2] for the region where the Barnum Caravan stopped. Then the Barnum tile passes to the next player counterclockwise [3].



When the Barnum Caravan enters a main city, the player with the Barnum tile flips it to this side.

The scoring will happen at the end of that player's turn.





The player who has placed the most Circus tokens in that region (small towns, medium cities, and the main city) scores IO Fame Points; the player in second place scores 6 Fame Points; and the player in third place scores 3 Fame Points.



After the scoring, the player flips the tile back to the Barnum side and passes it to the player on their right.

NOTE: In 2-player games, there will be Circus tokens from the dummy player that have to be taken into account.

Ties are broken as follows:

The player with a token on the left-most slot of the main city card wins the tie.

If none of the tied players have performed in the main city, the one with a token on the highestnumbered slot in a medium city in that region wins the tie.

If all of the tied players have only performed in small towns, the one who performed in the closest town to the main city wins the tie.

If still tied, the closest town in clockwise order along the outer road wins.

END OF A TURN

You have a hand limit of 10 cards in total. If you have more than 10 cards at the end of your turn, you must discard down to 10.

If there are any empty spaces for Ticket cards on the main board, fill them with cards from the Ticket deck. Then the player to your left begins their turn.





Once the Barnum Caravan does a full loop and triggers the scoring at its starting city, the game ends. At this point, there is a **final scoring** where each player tallies up their end of game Fame Points for all of the end of game effects on Ticket cards and for the End Game Scoring cards on their Circus board.

The player with the most Fame Points is the winner. In case of a tie, the winner is the tied player with the majority in the last region scored. If none of those players have performed there, then check the previous region, and so on.



VARIANTS

While we suggest playing your first games according to the rules above, with the Barnum Circus starting in Boston and moving counterclockwise, it is possible to try a few other variants where the Barnum Circus starts in other cities and moves either clockwise or counterclockwise.

🔈 4 PLAYERS

· BARNUM STARTS IN CHICAGO

When playing with 4 players, it is possible for the Barnum Caravan to start in Chicago and then move clockwise. The regions will score in this order: Boston, New York City, Washington D.C., Indianapolis, Chicago.

\delta 3 PLAYERS

· BARNUM STARTS IN CHICAGO

In this setup, the Boston region is out of the game. Barnum starts in Chicago and moves clockwise. The regions will score in this order: New York City, Washington D.C., Indianapolis, Chicago.

· BARNUM STARTS IN NEW YORK CITY

In this setup, the Boston region is out of the game. Barnum starts in New York City and moves counterclockwise. The regions will score in this order: Chicago, Indianapolis, Washington D.C., New York City.

🔶 2 PLAYERS

· BARNUM STARTS IN WASHINGTON D.C.

In this setup, Chicago and Indianapolis are out of the game. Barnum starts in Washington D.C. and moves clockwise. The regions will score in this order: Boston, New York City, Washington D.C.

· BARNUM STARTS IN NEW YORK CITY

In this setup, both Boston and Chicago are out of the game. Barnum starts in New York City and moves counterclockwise. The regions will score in this order: Indianapolis, Washington D.C., New York City.

BARNUM STARTS IN INDIANAPOLIS

In this setup, both Boston and Chicago are out of the game. Barnum starts in Indianapolis and moves clockwise. The regions will score in this order: New York City, Washington D.C., Indianapolis.













THE SPECTACULAR AUTOMATON SHOW · SOLO MODE

Your good old circus show is competing against the very modern automaton show touring the United States. That state-of-the-art show combines traditional performances with fortune teller machines, mechanical animals, and all sorts of wondrous trinkets. Who will gain the favor of the public's eye?



Choose one color for the Automaton Circus and leave its pieces near its board. Set up the game for two players, but with one of the Circus boards showing the solo board side.

Put the Pedestal token on slot 2 of the Pedestal Track on the solo board and the Movement token on slot 6 of the Movement Track. Place the Scoring and Caravan pieces as usual.

Then shuffle the 4 Artist tiles and place them face down on the matching slots of the solo board.

Shuffle the 2 Automaton Circus decks of cards (separately). Place the Toy Monkey stack face down on the space shown in the image of the solo board. Do the same with the Fortune Teller's cards.

Choose a difficulty level, between Easy, Medium, or Hard. This defines the way the Automaton Circus will score at the end of the game and how some of its cards react during the game. If you want to play in Easy mode, don't do anything. If you want to make it harder, cover this space on the solo board with the difficulty indicator as needed.

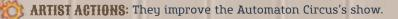


GAMEPLAY

The Automaton Circus will always start first. On the very first turn, flip the top Artist tile and place the Automaton Circus's Caravan in the next main city on Barnum's path (i.e., the first main city to score).

The Automaton will start playing with the Fortune Teller's cards. Once Barnum scores the first region, the Automaton Circus will use the Toy Monkey's cards.

In every subsequent turn, flip the next card of the Automaton Circus's deck onto the space to its right and resolve it. There are 2 types of Automaton cards:



SHOW ACTIONS: They will make the Automaton Circus's Caravan move and perform a show.

Difficulty: Effects that are not labeled as 'Easy' or 'Hard' are always applied. Otherwise:



Apply this effect only if playing in Easy mode.



Apply this effect only if playing in Hard mode.





Medium

Hard

ARTIST ACTIONS





FLIP AN ARTIST TILE

Flip the next Artist tile and move the Pedestal token up 1 step.

Artist tiles are flipped from top to bottom and always increase Pedestals by 1.



ENGAGE AN ARTIST

Engage a revealed Artist Ticket card directly from the main board display into the Automaton Circus's show. Artist cards in the Automaton Circus's show are played in a single row, with strictly increasing numbers. The Automaton Circus always engages different-numbered Artists, so **ignore any** number alreadu hired.





Pick the value number of the Artist to engage according to the following priorities:

Engage an Artist required by a main city show. If multiple options are available, pick the one required by the main city that will score first.

Engage an Artist of the type indicated on the Automaton's card. If multiple 2) options are available, pick the highest number.

3 If none of the above apply, pick the highest available number on display.

If multiple Artists with the same number are available, pick the leftmost one.

NOTE: If all numbers on display are already present in the Automaton Circus's show, discard the 2 rightmost Artists from the display, slide the 3 remaining Artist cards to the right and reveal 2 new Artists from the deck. If none of the Artists now on display can be engaged, shuffle this Action card back into the Automaton Circus's deck, and draw a new card.

Then, discard the rightmost card in the display, slide all the remaining cards to the right to fill any empty slots, and reveal new cards from the deck.



If the Artist card just engaged has a Pedestal or Movement Icon at the bottom, move the corresponding marker up 1 step (unless it has already reached the maximum value).

Once they have been applied, the icons at the bottom of the Artist cards are no longer relevant until the end of the game, so you can place the Automaton's Artist cards on top of each other with only their value in the top left corner showing.



Finally, according to your chosen difficulty level, apply the effects on the Automaton card, which could be to move the Pedestal maker 1 space up or the Movement marker 1 space down (unless they are already at the end of the track).



NOTE: When plauing in solo mode, the Artist cards in the displau always shift from left to right, whenever you gain Artist cards, remember to also shift the cards in the market so that the last revealed card is always in the leftmost position.



PERFORM A SHOW

The Automaton Circus will move at least 1 step and up to its Movement limit and perform in a city or town according to the following priorities:

Perform in the next scoring region where the Automaton Circus does not have a winning majority (i.e., at least 3 Circus tokens in the region).

Perform in a main City if possible (i.e., if the Automaton Circus has already engaged the required Artist for that city) and gain Fame Points accordingly.

Otherwise, perform in a medium city for at least 5 Pedestals. If more than one medium city fits the criteria, pick the one that would reward the highest number of Pedestals and gain Fame Points according to the Pedestal level, observing any currently revealed Artist tiles for temporary Pedestals offered in that location.

Otherwise, perform in a small town that is ahead of Barnum and which would grant the most Money. In case of a tie, pick the town closest to Barnum for that amount of Money. In this case, the Automaton Circus does not gain anything, but it will improve its standing for region scoring.

Automaton cards may have an immediate effect bonus, which can add 2 temporary Pedestals to the current show value, allow it to move 3 extra steps, or simply reward 2 additional Fame Points for the show.

Some of these bonuses apply only when playing in Hard mode.



When performing in a medium city, this card provides the Automaton Circus 2 extra temporary Pedestals for their show.



The Automaton Circus can temporarily move up to 3 extra steps.



The Automaton Circus gains 2 additional Fame Points at the end of their show.

When Barnum reaches the first main city, there will be a scoring at the end of your turn (you are the last player). At that point, you will move the Barnum tile next to the solo board, remove the Fortune Teller's cards from the game and replace them with the Tou Monkeu cards.



When Barnum reaches the second citu, the scoring will be at the end of the Automaton Circus's turn, then you'll get the Barnum tile back as usual.

After the last city scores, the end game scoring for the Automaton Circus will work as follows:

- Score the Fame Points for the Artists.
- Count the bonus Fame Points at the bottom of each card as if they were in a single sorted sequence 2 (e.g., cards with a right arrow bonus will score for all the matching cards with a higher value than that card itself).
- The Automaton Circus does not play End Game Scoring cards, instead it will score as follows, depending on the difficulty level:

: No Bonus Points.

📲 🔢 1 Fame Point for each Artist 🧐 Automaton card played. Medium



Easy

Hard 2 Fame Points for each Artist 🎭 Automaton card played.

THE ELEPHANT IN THE ROOM 💢

The circus is an institution that has often been romanticized. Back in the day, a circus was all awe and wonder; fun and laughs for every attendee to this great show. But that coin had an ugly face as well which has usually been swept under the rug. This game depicts a moment in time in which the circus industry did several things that we frown upon from our XXI Century perspective. Animals were taken away from their habitats and abused in performances that we consider totally out of place in this day and age. Even Mr. Barnum himself is regarded as a shady character at the very least.

As the publishers of this game, we do not condone these practices. We believe that knowing what happened helps us to avoid making the same mistakes again, and we invite you to play 3 Ring Circus fully informed.





The highest-value Ticket cards for each Artist category provide additional Fame Points for all the cards you play on your Circus board (i.e., not necessarily in the same row).



This card provides 3 Fame Points for each Money icon visible on your Circus board.



This card provides 2 Fame Points for each Movement Icon visible on your Circus board.



This card provides 1 Fame Point for each Pedestal on your Circus board.



This card provides 2 Fame Points for each special performer on your Circus board (including itself).



This card provides 2 Fame Points for each acrobat on your Circus board (including itself).



This card provides 2 Fame Points for each animal act on your Circus board (including itself).





This card provides 3 Fame Points for each contortionist on your Circus board.



This card provides 3 Fame Points for each juggler on your Circus board.



This card provides 3 Fame Points for each water animal on your Circus board.



TINSTANT EFFECTS: Only 1 card can be played when performing a show.



ANIMALGRAW When performing in a medium city, each animal act in your circus provides an extra temporary Pedestal.



ORCHEASTRA When performing in a medium city, each acrobat in your circus provides an extra temporary Pedestal.



BACKSTAGE CREW

When performing in a medium city, each special performer in your circus provides an extra temporary Pedestal.



SERVINLAUKST When performing in a medium city, this card provides 2 extra temporary Pedestals for your show.



POPCORNCARF Gain 2 extra Fame Points at the end of the show.



EQUIPMENT Draw a Ticket card at the end of your show, either from the display or from the top of the deck (regardless of the type of city you are visiting).



You can move 3 extra steps **before** performing your show.



Draw 2 extra Money cards at the end of the show (regardless of the type of city you are visiting).



CUMNINGGRAW After your performance, the Barnum Caravan does not move.





End Game Scoring cards can provide additional Fame Points if you manage to play them on your Circus board (by playing cards in the same column).



There is 1 of these cards for each region in play. You gain 5/7/10 Fame Points for having placed 2/3/4 of your Circus tokens in that region (towns and cities).



You gain 5/7/10 Fame Points for having 2/3/4 different animal acts in your circus (the cards must have different numbers).



You gain 5/7/10 Fame Points for having 2/3/4 different acrobats in your circus (the cards must have different numbers).



You gain 5/7/10 Fame Points for having 2/3/4 different special performers in your circus (the cards must have different numbers).



You gain 5/7/10 Fame Points if you performed in 1/2/3 main cities.



You gain 5/7/10 Fame Points if you performed in **both** medium cities of 1/2/3 different regions.



You gain 5/7/10 Fame Points if your circus has 6/8/10 Pedestals.



You gain 5/7/10 Fame Points if you have 10/11/12 Artist cards on your Circus board (End Game Scoring cards do not count).



